


LED M³ TRACK LIGHT SYSTEM

SERIES

SES-MMC



Technical Specifications

Size: See Reverse

15W | 22W Watts:

1,200lm | 1,760lm Lumen:

CCT: 3000K | 4000K

DC48V Voltage:

Dimmable: **DALI & 0-10V**

Beam Angle: 120°

15W: >90 | 22W: >80 CRI:

IP Rate: IP20

Materials: Aluminum

Housing Color: Black, Frosted

Lifespan: 30,000 hours












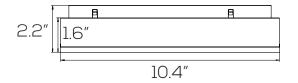


Features

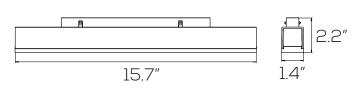
This M³ Track Light System can be assembled in a wide variety of configurations due to its modular design. The rails are designed to be mounted on the surface, suspended or recessed. All of the interior components are easily hidden behind drywall or aluminum covers for a clean and finished aesthetic. Every light module in this series is compatible with both DALI and 0-10V dimmers.

Dimensions





22W-15.7"



Parts & Accessories







15W Frosted Slab Bar SES-MMC-15-3000-120D



Feeder Cable SES-ME-FEEDER #42020-A



39.4" Cover SES-ME-COVER



15W Frosted Slab Bar SES-MMC-15-4000-120D #32022



Corner H SES-MEN-CORNER-H #12022



End Cap SES-ME-CAP #42020-C



22W Frosted Slab Bar SES-MMC-22-3000-120D



Corner V SES-MEN-CORNER-V #12024



Surface Mount Anchors SES-ME-ANCHORS #42020-G



22W Frosted Slab Bar SES-MMC-22-4000-120D #32023



Corner H (Recessed) SES-MECN-CORNER-H #12023



39.4" Suspension Cable Kit. SES-ME-CABLE #42020-D



Intelligent Dimmer Switch SES-ME-SWITCH-1 #42020-K



Corner V (Recessed) SES-MECN-CORNER-V #12025



External Driver 350W SES-ME-DRIVER-350-48 #42020-H (0-10V / DALI)



0-10V Dimmer Switch SES-ME-SWITCH-2 #42020-L



120° Corner SES-MELN-CORNER #32000



Internal Driver 150W SES-ME-DRIVER-150-48 #42020-J (DALI)



39.4" Track Rail SES-MEN-RAIL #12020



120° Corner V SES-MEN-CORNER-V-60 #32001



39.4" Track Rail (Recessed) SES-MECN-RAIL #12021



120° Corner 3V SES-MEN-CORNER-3V-60 #32002



Connector Kit SES-ME-CONNECTOR



15" Pipe Kit SES-ME-PIPES #42020-E